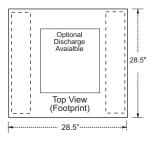
Technical Specifications Geoflex Dehumidification System Model 048 - 410A - Top Discharge

Available Options									
Straight Thru, Top or Bottom Air Discharge									
Pumps can be Built-in, pre-wired, pre-fused & pre-controlled									
Partial Hot Water(s) c/w Internal Pump & High Limit Switch									
Demand Hot Water(s) c/w Internal Pump, if required									
10, 15, 20K Back-up/emergency heater available									
Web Based Monitoring System									
Flexible Orientation, air discharge, water connections									
Diagnostic LED Function Light Array									
K-Type ThermoProbes for simpler in field diagnostics									
External DX Condensor									
100% Internal Water Condensor									
Proportional or 100% Water Reheat Systems									
Cupronickel and Double Wall Vented Coils for specialized apps.									

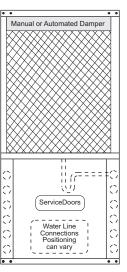
Eleme	ents
Description	Туре
Refrigerant	R410A
Base Unit Refrigreant Charge	10° F Superheat on Base Unit
Compressor	Scroll
Blower	Direct Drive
Air Coil Coating	Baked Acrylic Process
Condensate Pan	Anti-Corrosion Coated
Internal Air Reheat Condensor	DX
Optional Pool Reheat Condensor	Co-axial
Optional Water Condensor	Co-Axial
Base Unit Weight	
Base Unit Shipping Weight	

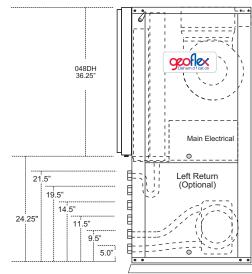
	Standard Features						
Internal Piping	All Internal Refrigeration Piping is Insulated to Reduce Noise and Potential Pipe Degradation						
Air Coils	Air Coils and internal components are coated and baked with an Acrylic Coating						
Low Noise Package	i doddied ilediatel d'al literia l'eligeratel liter						
Electronic Diagnostics On board fault Diagnostics							
Cabinet	A Seperator Plate is used between the Air and Refrigeration Section						
Service & Maintenance	Service Doors Surround System						
Refrigeration Section	An Internal Negative Pressure Port is incoprorated to Reduce Heat or Condensation Build-up.						
Service Switches	Independant, Low & High Pressure & Low Flow c/w HP & LP Memory						
Freon Service	Bi-flow Filter/Drier & Moisture Indicating Sight Glass						
Evaporator All Evaporator Coils are Insulated to avoid Construction Condensation Rusting							
Feild Adaption	Designed to maximumize field adaptability Field Positionable Condensate Line						

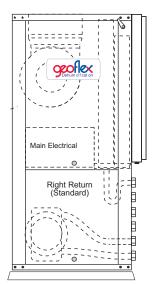


Geoflex Advanced Dehumidification Systems

- Are designed within a modularized format to offer optimal configuration capabilities with consideration to efficiency, functionality, service & field adaption opportunities.
- Can be ordered in virtually any configuration, vertical, horizontal, top, bottom or straight thru discharge, etc.
- Can be ordered/designed to exact project retrofit or new design match with a myriad of options.







	410A Single Step Dehumidification Performance Data												
	F		Λ :		RH 50%			RH 55%			RH 60%		Flow
Model	Fan Motor Type	Spd	Air Temp °F	Mositure Removal Ibs/hr	Sensible Cooling Btuh	Total Capacity Btuh	Mositure Removal Ibs/hr	Sensible Cooling Btuh	Total Capacity Btuh	Mositure Removal Ibs/hr	Sensible Cooling Btuh	Total Capacity Btuh	Indoor Air CFM
048	PSC PSC	Full Full	80 82	13.1 13.7	28,308 27,515	41,979 41,037	14.4 16.4	27,123 26,542	42,601 41,877	17.3 17.9	26,735 25,779	44,123 42,874	1,600
	PSC	Full	84	16.7	26,735	40,112	20.1	25,874	41,044	21.9	25,029	41,894	

	Single Step, 410A Electrical Data																	
Model	Voltage	Min/Max Compressor Blower Blower	Voltago	Compressor			Blower		ower Blower		Blower Blower		Total Unit	Min Circuit	Max Fuse/	Su	pply W	'ire
iviodei	Code	Voltage	Voltage	RLA	LRA	LRA*	Нр	FLA			Amps	HACR	Min AWG	Max Ft (M)				
	Α	208-230/60/1	197/254	19.9	109.0	38.2	.75	4.6		25.2	30.3	40	10	95	(29.0)			
48	С	208-230/60/3	197/254	13.1	83.1		.75	3.0		16.9	20.3	25	14	75	(22.9)			
40	D	460/60/3	414/506	6.1	41.0		.75	1.5		8.3	10.0	15	14	324	(98.8)			
	Е	575/60/3	518/633	4.4	33.0		.75	1.3		6.4	7.6	10	14	560	(170.8)			

Notes: LRA* estimated with optional "Secure Start" installed (208-230/60/1) HACR circuit breaker in USA only All fuses Class RK-5

Wire length based on higher if 2 voltages, one way 2.0% voltage drop Wire size based on 60°C copper conductor & minumum circuit ampacity



Geoflex Systems are CSA approved

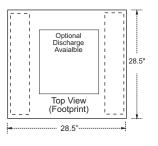
www.geoflexsystems.com

Technical Specifications Geoflex Dehumidification System Model 048 - 410A - Bottom Discharge

Available Options									
Straight Thru, Top or Bottom Air Discharge									
Pumps can be Built-in, pre-wired, pre-fused & pre-controlled									
Partial Hot Water(s) c/w Internal Pump & High Limit Switch									
Demand Hot Water(s) c/w Internal Pump, if required									
10, 15, 20K Back-up/emergency heater available									
Web Based Monitoring System									
Flexible Orientation, air discharge, water connections									
Diagnostic LED Function Light Array									
K-Type ThermoProbes for simpler in field diagnostics									
External DX Condensor									
100% Internal Water Condensor									
Proportional or 100% Water Reheat Systems									
Cupronickel and Double Wall Vented Coils for specialized apps.									

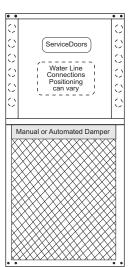
Eleme	ents
Description	Туре
Refrigerant	R410A
Base Unit Refrigreant Charge	10° F Superheat on Base Unit
Compressor	Scroll
Blower	Direct Drive
Air Coil Coating	Baked Acrylic Process
Condensate Pan	Anti-Corrosion Coated
Internal Air Reheat Condensor	DX
Optional Pool Reheat Condensor	Co-axial
Optional Water Condensor	Co-Axial
Base Unit Weight	
Base Unit Shipping Weight	

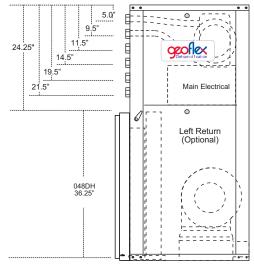
	Standard Features						
Internal Piping	All Internal Refrigeration Piping is Insulated to Reduce Noise and Potential Pipe Degradation						
Air Coils Air Coils and internal components are coated and bawith an Acrylic Coating							
Low Noise Package 1" acoustical insulation & all internal refrigeration lines fully insulated to reduce noise potential.							
Electronic Diagnostics On board fault Diagnostics							
Cabinet	A Seperator Plate is used between the Air and Refrigeration Section						
Service & Maintenance	Service Doors Surround System						
Refrigeration Section	An Internal Negative Pressure Port is incoprorated to Reduce Heat or Condensation Build-up.						
Service Switches	Independant, Low & High Pressure & Low Flow c/w HP & LP Memory						
Freon Service	Bi-flow Filter/Drier & Moisture Indicating Sight Glass						
Evaporator Construction	All Evaporator Coils are Insulated to avoid Condensation Rusting						
Feild Adaption	Designed to maximumize field adaptability Field Positionable Condensate Line						

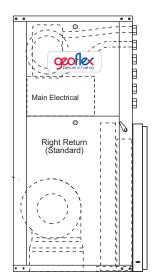


Geoflex Advanced Dehumidification Systems

- Are designed within a modularized format to offer optimal configuration capabilities with consideration to efficiency, functionality, service & field adaption opportunities.
- Can be ordered in virtually any configuration, vertical, horizontal, top, bottom or straight thru discharge, etc.
- Can be ordered/designed to exact project retrofit or new design match with a myriad of options.







	410A Single Step Dehumidification Performance Data												
	Гоп		Λ:	RH 50%				RH 55%			RH 60%		Flow
Model	Fan Motor Type	Spd	Air Temp °F	Mositure Removal Ibs/hr	Sensible Cooling Btuh	Total Capacity Btuh	Mositure Removal Ibs/hr	Sensible Cooling Btuh	Total Capacity Btuh	Mositure Removal Ibs/hr	Sensible Cooling Btuh	Total Capacity Btuh	Indoor Air CFM
	PSC	Full	80	13.1	28,308	41,979	14.4	27,123	42,601	17.3	26,735	44,123	
048	PSC	Full	82	13.7	27,515	41,037	16.4	26,542	41,877	17.9	25,779	42,874	1,600
	PSC	Full	84	16.7	26,735	40,112	20.1	25,874	41,044	21.9	25,029	41,894	

	Single Step, 410A Electrical Data																	
Model	Voltage	Min/Max Compressor Blower Blower	Voltago	Compressor			Blower		ower Blower		Blower Blower		Total Unit	Min Circuit	Max Fuse/	Su	pply W	'ire
iviodei	Code	Voltage	Voltage	RLA	LRA	LRA*	Нр	FLA			Amps	HACR	Min AWG	Max Ft (M)				
	Α	208-230/60/1	197/254	19.9	109.0	38.2	.75	4.6		25.2	30.3	40	10	95	(29.0)			
48	С	208-230/60/3	197/254	13.1	83.1		.75	3.0		16.9	20.3	25	14	75	(22.9)			
40	D	460/60/3	414/506	6.1	41.0		.75	1.5		8.3	10.0	15	14	324	(98.8)			
	Е	575/60/3	518/633	4.4	33.0		.75	1.3		6.4	7.6	10	14	560	(170.8)			

Notes: LRA* estimated with optional "Secure Start" installed (208-230/60/1) HACR circuit breaker in USA only All fuses Class RK-5

Wire length based on higher if 2 voltages, one way 2.0% voltage drop Wire size based on 60°C copper conductor & minumum circuit ampacity



Geoflex Systems are CSA approved

www.geoflexsystems.com

Technical Specifications Geoflex Dehumidification System Model 048 - 410A - Horizontal

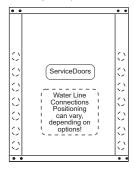
Available Options								
Straight Thru, Top or Bottom Air Discharge								
Pumps can be Built-in, pre-wired, pre-fused & pre-controlled								
Partial Hot Water(s) c/w Internal Pump & High Limit Switch								
Demand Hot Water(s) c/w Internal Pump, if required								
10, 15, 20K Back-up/emergency heater available								
Web Based Monitoring System								
Flexible Orientation, air discharge, water connections								
Diagnostic LED Function Light Array								
K-Type ThermoProbes for simpler in field diagnostics								
External DX Condensor								
100% Internal Water Condensor								
Proportional or 100% Water Reheat Systems								
Cupronickel and Double Wall Vented Coils for specialized apps.								

Eleme	ents
Description	Туре
Refrigerant	R410A
Base Unit Refrigreant Charge	10° F Superheat on Base Unit
Compressor	Scroll
Blower	Direct Drive
Air Coil Coating	Baked Acrylic Process
Condensate Pan	Anti-Corrosion Coated
Internal Air Reheat Condensor	DX
Optional Pool Reheat Condensor	Co-axial
Optional Water Condensor	Co-Axial
Base Unit Weight	
Base Unit Shipping Weight	

Standard Features									
Internal Piping	All Internal Refrigeration Piping is Insulated to Reduce Noise and Potential Pipe Degradation								
Air Coils	Air Coils and internal components are coated and baked with an Acrylic Coating								
Low Noise Package	1" acoustical insulation & all internal refrigeration lines are fully insulated to reduce noise potential.								
Electronic Diagnostics	On board fault Diagnostics								
Cabinet	A Seperator Plate is used between the Air and Refrigeration Section								
Service & Maintenance	Service Doors Surround System								
Refrigeration Section	An Internal Negative Pressure Port is incoprorated to Reduce Heat or Condensation Build-up.								
Service Switches	Independant, Low & High Pressure & Low Flow c/w HP & LP Memory								
Freon Service	Bi-flow Filter/Drier & Moisture Indicating Sight Glass								
Evaporator Construction	All Evaporator Coils are Insulated to avoid Condensation Rusting								
Feild Adaption	Designed to maximumize field adaptability Field Positionable Condensate Line								

Geoflex Advanced Dehumidification Systems

- Are designed within a modularized format to offer optimal configuration capabilities with consideration to efficiency, functionality, service & field adaption opportunities.
- Can be ordered in virtually any configuration, vertical, horizontal, top, bottom or straight thru discharge, etc.
- Can be ordered/designed to exact project retrofit or new design match with a myriad of options.



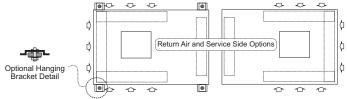
Notes

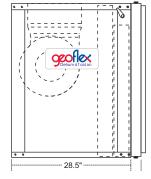
- Notes:

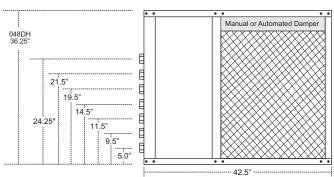
 A 6" Space must be left under the system to allow for a condensate drain trap.

 Much consideration must be given to noise, as horizontal units are commonly hung above drop ceilings in office spaces

 Back-up/Emergency Plenum Heaters can be built in with top and bottom discharge, all other discharge options would be built on.







	410A Single Step Dehumidification Performance Data												
	F		Λ :	RH 50%				RH 55%		RH 60%			Flow
Model Fan Motor Type		Spd	Air Temp °F	Mositure Removal Ibs/hr	Sensible Cooling Btuh	Total Capacity Btuh	Mositure Removal Ibs/hr	Sensible Cooling Btuh	Total Capacity Btuh	Mositure Removal Ibs/hr	Sensible Cooling Btuh	Total Capacity Btuh	Indoor Air CFM
048	PSC PSC	Full Full	80 82	13.1 13.7	28,308 27.515	41,979 41.037	14.4 16.4	27,123 26.542	42,601 41.877	17.3 17.9	26,735 25.779	44,123 42,874	1,600
	PSC	Full	84	16.7	26,735	40,112	20.1	25,874	41,044	21.9	25,029	41,894	

	Single Step, 410A Electrical Data														
Model	Voltage Code	Voltage	Min/Max Voltage	Compressor			Blower	Blower		Total	Min	Max	Supply Wire		
				RLA	LRA	LRA*	Нр	FLA		Unit FLA	Circuit Amps	Fuse/ HACR	Min AWG	Max Ft (M)	
48	А	208-230/60/1	197/254	19.9	109.0	38.2	.75	4.6		25.2	30.3	40	10	95	(29.0)
	С	208-230/60/3	197/254	13.1	83.1		.75	3.0		16.9	20.3	25	14	75	(22.9)
	D	460/60/3	414/506	6.1	41.0		.75	1.5		8.3	10.0	15	14	324	(98.8)
	Е	575/60/3	518/633	4.4	33.0		.75	1.3		6.4	7.6	10	14	560	(170.8)

Notes: LRA* estimated with optional "Secure Start" installed (208-230/60/1) HACR circuit breaker in USA only All fuses Class RK-5

Wire length based on higher if 2 voltages, one way 2.0% voltage drop Wire size based on 60°C copper conductor & minumum circuit ampacity



Geoflex Systems are CSA approved

www.geoflexsystems.com